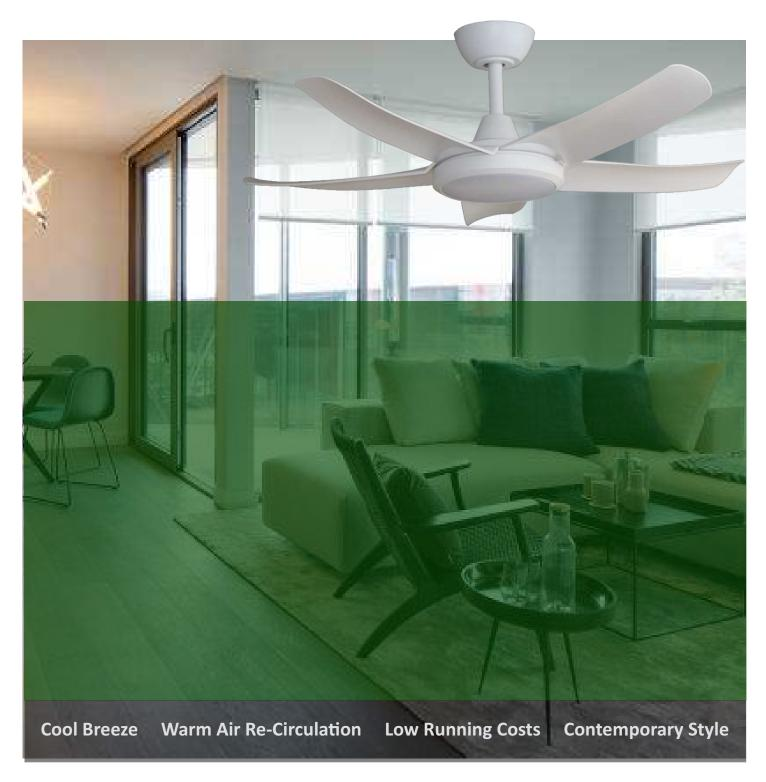


2024/25 Collection



High quality ceiling fans to help you relax, sleep well, cool down, warm up, feel good, beat jet lag, impress your friends, save energy and improve your life!



Not all ceiling fans are created equal.
Yes, we know. The ceiling fan in the Spanish
Hotel room in 1987 was terrible, noisy and
wobbly and you didn't dare use it. Fantasia
fans are not like that. We offer high quality,
well balanced motors, designed to run
quietly and in a civilised manor.

Control options run from pull cord to remote control, and installations can use drop rods up to 72"183cm in length for those higher ceilings. Quality and flexibility are key parts of everything we design.

Why you will benefit from a ceiling fan

A ceiling fan will change your life for the better. That's right, you read that correctly. People who have ceiling fans always tell us they couldn't do without one (or 6). People who've bought one often buy another and another.

The feedback from customers is very often "I don't know how I managed without a ceiling fan. Ceiling fans can be the difference between a good night's sleep and a bad night's sleep, they can make a room usable rather than far too hot, they can also even out the temperature in a room so that you radiators or heat pump (!) actually work efficiently and your thermostat actually knows what temperature the room is.

What are these things worth to you?

The Questions we are asked most regularly:

Are Ceiling Fans Noisy?

Everyone has had an experience of a noisy ceiling fan. At Fantasia, our motors are designed to be as quiet as possible and certainly at the higher end of the range we would expect you to be able to sleep under a fan spinning on medium speed all night.

Can I operate the fan and light independently?

A surprisingly common question, the answer is yes. Complete independent control of fan and light is no problem on any Fantasia ceiling fan

The power consumption question – AC/DC, which is best?

Lets face it, Moneytalks, and it Ain't No Fun spending too much on your energy bill, that last place you want to be is on the Highway to Hell. So is AC or DC the better motor option?

Well all Fantasia ceiling fan motors can be considered low energy as they are all below 100w when operated on high speed. DC motors do run with lower power consumption (usually 30-40w) but the main benefit comes with more features that DC motors bring. More speeds (6 rather than 3), and also pulse functions (speed up, slow down, speed up, slow down etc) mean that DC motors are a better choice for some.

Do I need special wiring for a ceiling fan? No, all Fantasia ceiling fans are designed to run on the 5amp lighting circuit.

How does the fan attach to the ceiling? A fixing bracket or plate is included with the fan. It is essential that the ceiling fan is mounted securely to a ceiling joist (not just

So you know you want a ceiling fan, but which one?

What Size?

Unless space is an issue then we recommend a 36" fan be the absolute minimum size you should fit in a room. We do make smaller ones but they are really for areas that cannot fit a larger fan. For a standard bedroom a single 42"-52" fan situated above the bed will work well, for a large rectangular lounge you may want to fit 2 x 42" fans or 1 x 52"-56" fan

What colour/finish?

If you want the fan to blend into the ceiling then got for a Matt White finish. After a week or so you'll hardly notice it. If you want the fan to be a feature in the room then Brushed Nickel is a lovely finish. You'll also find other finishes to suit your own décor.

What's your budget?

How much you want to spend will dictate whether you go for a DC motor rather than an AC motor, or if you have remote control operation rather than pull cord. Very generally larger ceiling fans cost a little more too.

Contents

Elite Range

Sirocco

Aero

Tau

Prima

Zeta

Viper Plus

Blade

Fantasia Range

Darwin

Palm

Gemini

Orion

Classic

Titan

Kompact

Capri

Mayfair

Eurofans Range

Neptune

Breeze

Belaire

Montana & Moreno

Atlanta

Commercial Fans

Contact us


We're small family business and we want to help as much as possible but calling us on the phone (particularly in Summer) will not be the quickest way of getting answers to your questions. The best options are:

- 1. Check the website knowledge base. Your questions will have been asked before and the answer is there. www.fantasiaceilingfans.com
- 2. Live chat. Also on our website, we can respond quickly there
- 3. Whatsapp. Message us on 07599 095556 and again you will get an answer quickly.



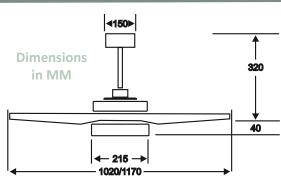


Contemporary design, feature packed, low energy



KEY FEATURES AND BENEFITS

- Lovely sleek design
- Complete remote control system offering 6 speeds in forward & reverse and light on/off/dim, and 1hr, 2hr, 4hr timer
- 22w Dimmable LED light
- LED Light with colour changing technology. Can be set at colour temperatures 3000k, 4000k or 6000
- Reversible Use in Summer for Cooling and in Winter to re-circulate warm air
- Longer drop rods available



INSTALLATION

- ★ Always fix to a ceiling joist
- ★ 2 core + Earth wiring required
- ★ Isolation switch recommended
- ★ Ensure minimum clearance of 8"/20cm all around blades for effective airflow

Ideal for Bedrooms, Living Rooms, Orangeries and Conservatories















Sirocco

Sirocco brings effortless elegance to air movement.



I did a lot of research into ceiling fans and picked this as it was to be installed in a bedroom and promised to be quiet in operation. I was not wrong. Even at maximum speed it did not

KEY FEATURES AND BENEFITS

keep me awake and the quality shows.



Complete remote control system offering 6 speeds in forward & reverse and light on/off/dim. Timer 1/3/6hr



Dimmable LED Light



Low Energy DC motor



Unique Oil Rubbed Bronze finish option



Elegant curved blade style



Longer drop rods available

















Looking for substantial air movement? Aero delivers.



KEY FEATURES AND BENEFITS



Complete remote control system offering 6 speeds in forward ϑ reverse and light on/off



LED light. Blanking plate included should light not be required



Low Energy DC motor



The ultimate air mover



Longer drop rods available

















Tau 2

An upgraded version of the ever-popular Tau fan now with 18w LED light.

A 115793


Matt White 50"/1270mm Blades: Matt White

B 115809

Natural Iron 50"/1270mm Blades: Natural Iron

C 115786

Natural Iron 50"/1270mm Light: GX53 Blades: Natural Iron



KEY FEATURES AND BENEFITS



Complete remote control system offering 6 speeds in forward ϑ reverse and light on/off



LED Light



Low Energy DC motor



Supplied with 4 blades but can be fitted with 2 or 3 blades if preferred



Longer drop rods available







Revolver













A truly unique ceiling fan ideal for when you can't mount a fan centrally in the room.



Matt White 12"/30cm Blades: Matt White



KEY FEATURES AND BENEFITS



Complete remote control system offering 3 speeds and oscillation control. Timer 2/4/6hr



Optional 360 degree oscillation



Rubberised blades for safety



Unique style for smaller rooms or non-central mounting





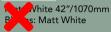
Prima

A truly versatile ceiling fan – Flush or drop mount, choice of blades sizes, with or without light, it all comes as standard.



Matt White 52"/1320mm Blades: Matt White

B 117247



C 117186

Natural Iron 52"/1320mm Blades: Walnut Blade Reverse: Canadian Maple

D 117261

Natural Iron 42"/1070mm B. Les: Walnut Lac. Reverse: Canadian Maple

E 117179

Brushed Nickel 52"/1370mm Blades: Canadian Maple Blade reverse: Walnut

F 117254

Black: Canadian Maple Black: Canadian Maple Bade reverse: Walnut

G FLUSH MOUNT

Fan shown flush mount in different finishes.





We bought this fan for our kitchen/conservatory as we were suffering in the heat of the summer. It looks great, is extremely quiet when running and makes a real difference to the temperature of the room. Absolutely delighted.

KEY FEATURES AND BENEFITS



Complete remote control system offering 3 speeds in forward θ reverse and light on/off/dim



18W LED light.



Low Energy DC motor



Available in choice of sizes



Versatile dual mount design



Longer drop rods available


















Zeta

Eco-friendly elegance refreshingly delivered by Zeta.



KEY FEATURES AND BENEFITS



Complete remote control system offering 6 speeds in forward ϑ reverse and light on/off/dim



LED light



Low Energy DC motor



Curved blades for improved air movement



Flush mount only























Zeta fans are supplied with an optional cover for the light. Ideal if you are using the fan for ventilation only.



Viper Plus

The latest incarnation of the hugely popular Viper ceiling fan.

A 116110

Pewter 54"/1370mm **116059** Pewter 44"/1120mm Blades Gloss Black

B 116066

White 54"/1370mm 116004 White 44"/1120mm Blades: Gloss White

C 116080

Stainless Steel 54"/1370mm 116028 Stainless Steel 44"/1120mm Blades: Maple

D 116103

Stainless Steel 54"/1370mm 116042 Stainless Steel 44"/1120mm Blades Dark Oak

E 116097

Antique Brass 54"/1370mm 116035 Antique Brass 44"/1120mm Blades: Dark Oak





Well worth the cost ★★★★

The Viper Plus does not disappoint. Highly efficient, whisper quiet fan gently circulating the air. The design and styling is sharp and it looks incredible in our high ceiling bedroom. Would definitely recommend.

KEY FEATURES AND BENEFITS



Complete remote control system offering 3 speeds in forward ϑ reverse and light on/off/dim



LED light



The ultimate blend of stunning design & exceptional air movement



Can be flush mounted with the use of an additional kit



Longer drop rods available





















OPTIONAL EXTRAS

You may have a lower ceiling and require the ceiling fan to be fitted flush rather than with a rod. This can be achieved with a Flush Mount Kit.

333432

Flush Mount Kit – White

333456

Flush Mount Kit – Stainless Steel

333449

Flush Mount Kit – Antique Brass

333470

Flush Mount Kit – Pewter





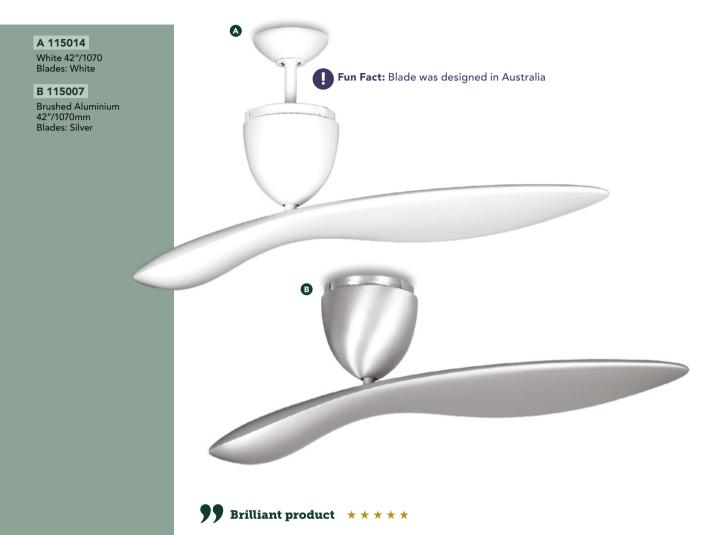








Singular Air Movement.



This fan is amazing – we were looking for something a bit more contemporary than normal fans and this fitted the bill perfectly. Very pleased, it looks great and works brilliantly.

KEY FEATURES AND BENEFITS



Complete remote control system offering 3 speeds in forward. No reverse option.



Dual mount – Can be fitted flush to the ceiling or on a drop rod with use of an additional kit $\,$



Turning diameter 1372mm



Patented single blade design



International design award winner



Longer drop rods available















Cirrus

Unique blade gives great air movement for a small fan.

A 117346

Matt White 40"/1016mm Blades: White



KEY FEATURES AND BENEFITS



Complete remote control system offering 3 speeds and light on/off/dim. Timer 2/4/6hr



LED Light



Longer drop rods available



Use in Summer for cooling and in Winter to re-circulate warm air $% \left(1\right) =\left(1\right) \left(1\right)$





Darwin

A beautiful and versatile addition to the range.

A 117353

Brushed Nickel 52"/1320mm Blades: Vintage Oak

B 117360

Brushed Nickel 44"/1120mm Blades: Vintage Oak

C 117377

Matt White 52"/1320mm Blades: Matt White

D 117384

Matt White 44"/1120mm Blades: Matt White

E OPTIONAL COVER

Optional Light Cover

F FLUSH MOUNT

Darwin shown flush mounted





Great looking fan, modern, sleek and so quiet. The remote is so easy to use, the light is unobtrusive and the modern, minimalistic design is wonderful. Comes with a great guarantee too!

KEY FEATURES AND BENEFITS



Complete remote control system offering 3 speeds in forward ϑ reverse and light on/off/dim. Timer 2/4/6hr



Dimmable LED light



Sleek 3 bladed design



Available in two sizes $52"\ \theta\ 44"$ overall span



Longer drop rods available























Islander





Bringing that Island breeze into your home.



Hammered Black 52"/1320mm Blades: Walnut



KEY FEATURES AND BENEFITS



Wall control operates 3 speeds. No reverse option



Unique hammered black finish



Die-cast motor housing and canopy



12"/30cm drop rod supplied, longer drop rods available



Ideal for larger rooms with higher ceilings



Air movement 7600cu/ft per minute!











Equally at home outdoors or indoors.



Chocolate Brown 52"/1320mm Light: Patio 2 x 60w ES

B 111665


Chocolate Brown 52"/1320mm Without Light Blade: Natural Brown Acrylic

C 114857

Chocolate Brown 52"/1320mm Light: Florence 3 x 50w G9 Blades: Natural Brown Acrylic

D 221500

Amorie Light Kit Chocolate Brown 3 x 50w G9 To Suit Palm Fan





Worth every penny, so easy to install.

KEY FEATURES AND BENEFITS



Can be upgraded to remote control operation



Independent pull cords operate the 3 speeds of the fan and the light on/off



IP54 rated, perfect for indoor or covered outdoor use



Longer drop rods available











Iconic pewter finish.



Pewter 42"/1070mm Blades: Gloss Black Light: Venice 3 x 50w GU10

B 111931

Pewter 42"/1070mm Blades: Gloss Black



KEY FEATURES AND BENEFITS



Can be upgraded to remote control



Independent pull cords operate the 3 speeds of the fan and the light on/off



Complete with Venice light kit



Also available without a light



Flush mounted making it idea for low ceilings (can be converted to drop rod style if required)















Solid Aluminium quality.



Brushed Aluminium 44"/1120mm Blades: Matt Silver

B 115311

Brushed Aluminium 44"/1120mm With Light Blades: Matt Silver



KEY FEATURES AND BENEFITS



Complete remote control system operates the 3 speeds of the fan and the light on/ off/dim



Available with or without integral halogen light



Longer drop rods available







Classic





Perfect for traditionally styled interiors.

A 110019

Polished Brass 52"/1370mm Blades: Matt Mahogany/ Matt Oak & Cane

B 110033

Gloss White 52"/1370mm Blades: Matt White & Cane/Matt White

C 110224

Antique Brass 52"/1370mm Blades: Matt Oak & Cane/ Matt Mahogany

D 110460

Gloss Black 52"/1370mm Blades: Matt Black/ Matt Mahogany

LIGHTING OPTIONS

FLORENCE

220282 Polished Brass 220268 Antique Brass



AMORIE

221463 Gloss White **221494** Matt Black





This is the third Fantasia unit purchased; bought it on the grounds that the two previous units have worked faultlessly and silently for some years now. They don't vibrate or buzz, nor do they wobble about like cheap ones always do. They are not by any means the lowest cost items, BUT, they work faultlessly and silently and are a delight to sleep under, you get a gentle breeze, but no buzzing, whirring etc.

KEY FEATURES AND BENEFITS



Can be upgraded to remote control operation



Pull cord operates the 3 speeds of the fan, longer drop rods also available



Dual mount fixing means fan can be fitted with or without drop rod



Longer drop rods available















Titan

The largest ceiling fan in our range.

TITAN LINEAR

A 117605

Brushed Titanium LED Light Remote Control 84"/214cm overall span 12" Drop rod Included Also available without light

B 117599

Brushed Titanium Remote Control 84"/214cm overall span 12" Drop rod Included

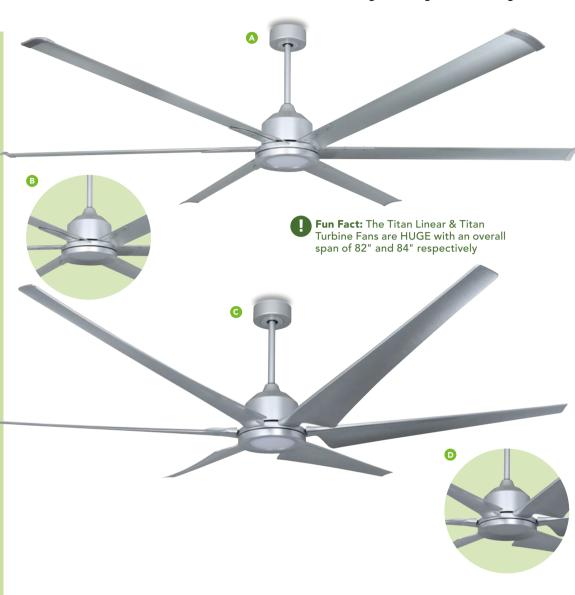
TITAN TURBINE

C 117582

Brushed Titanium LED Light Remote Control 82"/209cm overall span 12" Drop rod Included Also available without light

D 117575

Brushed Titanium Remote Control 82"/209cm overall span 12" Drop rod Included



KEY FEATURES AND BENEFITS



Complete remote control system offers 6 speeds in forward and reverse and light on/off



LED light



Very high airflow at very low power consumption



Longer drop rods available







Kompact







The fan with the smallest overall span!

A 115557

Brushed Nickel 28"/711mm Blades: Maple Blade Reverse: Dark Oak

B 115540

Gloss White 28"/711mm Blades: White



KEY FEATURES AND BENEFITS



Independent pull cords operate the 3 speeds of the fan and the light on/off



LED Light



Can be mounted flush or with a drop rod



Longer drop rods available



Use in Summer for cooling and in Winter to re-circulate warm air



Ultra slim design for smaller spaces e.g loft coversions and small bedrooms





Verona Light Kit

A new light kit ideal for the mayfair ceiling fan.



White

B 222576

Stainless Steel Light kit only

The Verona Light kit is shown here on the Mayfair Fan



KEY FEATURES AND BENEFITS



Pull Cord Operation



18w LED light



Overall diameter 210mm



Designed to fit Classic, Mayfair & Capri Ceiling Fans

Capri and Capri Combi





A versatile addition to any room.



Gloss White 36"/914mm Blades: Matt White

B 110255

Stainless Steel 36"/914mm Blades: Washed Oak Blade Reverse: Silver

C 110521

Gloss White & Stainless Steel 36"/914mm Blades: Matt White

D 110187

Stainless Steel 36"/914mm Light: Belmont 3 x 60w SES Blades: Silver Blade Reverse: Washed Oak

E 110194

Gloss White 36"/914mm Light Belmont 3 x 60w SES Blades Matt White

F 110538

Gloss White & Stainless Steel 36"/914mm Light: Belmont 3 x 60w SES Blades Matt White



KEY FEATURES AND BENEFITS



Can be upgraded to remote control



Independent pull cords operate the 3 speeds of the fan and light on/off $\,$



Flush mounted making it idea for low ceilings (can be converted to drop rod style if required)



Use in Summer for cooling and in Winter to re-circulate warm air



Compact design works particularly well in smaller rooms









Mayfair

In the Mayfair range you will find a finish to suit any room décor.

A 111825

Gloss White 42"/1070mm Light: Amorie 3 x 60w G9 Blades: Gloss White

B 110644

Gloss White 42"/1070mm Blades: Gloss White



We already have one of these fans in our bedroom, this was a second purchase for our son's room. The silent running and gentle movement of air ensures a cool, quiet night's sleep.

KEY FEATURES AND BENEFITS



Can be upgraded to remote control



Independent pull cords operate the 3 speeds of the fan and light on/off



Finishes to suit any room



Flush mounted making it ideal for low ceilings (can be converted to drop rod style if required)







Mayfair

C 115496

Stainless Steel 42"/1070mm Light: Amorie 3 x 60w G9 Blades: Dark Oak

D 111757

Chrome 42"/1070mm Light: Sorrento 3 x 50w GU10 Blades: Gloss Black

E 111962

Antique Brass 42"/1070mm Light: Florence 3 x 60w G9 Blades: Gloss Oak & Cane Blades Reverse: Gloss Mahogany

F 110057

Antique Brass 42"/1070mm Blades: Gloss Mahogany Blade reverse: Gloss Oak & Cane

G 110651

Chrome 42"/1070mm Blades: Gloss Black

H 110507

Matt Black 42"/1070mm Blades: Matt Black

I 110606

White & Stainless Steel 42"/1070mm Blades: White

J 110996

Matt Black 42"/1070mm Light: Amorie 3 x 60w G9 Blades: Matt Black

J 110009

White & Stainless Steel 42"/1070mm Light: Amorie 3 x 60w G9 Blades: White



KEY FEATURES AND BENEFITS



Can be upgraded to remote control



Independent pull cords operate the 3 speeds of the fan and light on/off



Finishes to suit any room



Flush mounted making it idea for low ceilings (can be converted to drop rod style if required)



Use in Summer for cooling and in Winter to re-circulate warm air

OPTIONAL EXTRAS

As standard this fan is controlled by manual pull cords. Why not add a remote control for cordless operation of the 3 speeds of the ceiling fan and the light on/off/dim functions?

You may have a higher ceiling and require the ceiling fan to be fitted on a drop rod rather than flush. A drop rod and conversion kit will be required to achieve this.

Please see our price list or website for product codes.







Fairbanks

Amazing Value, Contemporary Styling



White 42"/107cm Blades: Matt White Cool White LED Light

117537

White 42"/107cm

Blades: Matt White

Warm White LED Light

117551

Brushed Nickel 42"/107cm Blades: Dark Oak Cool White LED Light

117568

Brushed Nickel 42"/107cm Blades: Dark Oak Warm White LED Light

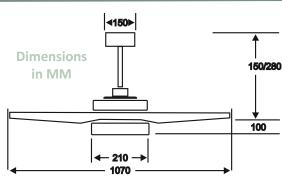


Fairbanks can be flush mounted if preferred



KEY FEATURES AND BENEFITS

- Quality at a great price
- Remote control system offering 3 speeds in forward & reverse and light on/off/dim, and 2hr, 4hr, 8hr switch off timer
- 9w Dimmable LED light
- LED Light Choice of warm or cool white light bulbs. Specify when ordering
- Reverse Switch on Motor Use in Summer for Cooling and in Winter to re-circulate warm air
- Longer drop rods available



INSTALLATION

- Always fix to a ceiling joist
- ★ 2 core + Earth wiring required
- ★ Isolation switch recommended
- ★ Ensure minimum clearance of 8"/20cm all around blades for effective airflow

Ideal for Bedrooms, Living Rooms, Orangeries and Conservatories


Neptune







For value for money the Neptune can't be beaten.



KEY FEATURES AND BENEFITS



Complete with remote control to operate the 3 speeds and light on/off/dim



LED Light



Dual Mount – This fan can be mounted flush or drop rod style



Available in two sizes 54"/1370mm & 44"/1120mm



Ideal for larger rooms











A versatile addition to any room.

A 114239

Brushed Nickel 42"/1070mm Blades: Maple Blade Reverse: Dark Oak Light: 3 x 60w SES

B 114192


Polished Brass 42"/1070mm Blades: Matt Oak & Cane Blade Reverse: Mahogany Light: 3 x 60w SES

C 110477

White 42"/1070mm Blades: Matt White & Cane Blade Reverse: Matt White Light: 3 x 60w SES

D 110095

White 42"/1070mm Blades: Matt White Blade Reverse: Matt White & Cane No Light



KEY FEATURES AND BENEFITS



Can be upgraded to remote control



Independent pull cords operate the 3 speeds of the fan and light on/off



Dual Mount – This fan can be mounted flush or drop rod style



 $6\hbox{\ensuremath{\it ''}}/15\mbox{cm}~\&~12\hbox{\ensuremath{\it ''}}/30\mbox{cm}~drop~rods~are~included~with~the~Belaire~Fan.}$ Longer rods are also available













Montana & Moreno NEW!

Two brand new great value entry level models.



Moreno 42"/1070mm

Moreno 36"/920mm


Light: 1 x 60w SES Blades: White

B 117483

Montana 42"/1070mm

Montana 36"/920mm

Light: 3 x 60w SES Blades: White





Brilliant Fan ★★★★



KEY FEATURES AND BENEFITS



Can be upgraded to remote control



Independent pull cords operate the 3 speeds of the fan and light on/off



Dual Mount – This fan can be mounted flush or drop rod style



Longer drop rods available











Compact and close coupled.

A 111573

White 30"/762mm Light: 1 x 60w SES Golf Ball Blades: White

B114390

Brushed Nickel 30"/762mm Light: 1 x 60w SES Golf Ball Blades: Dark Oak









Ordered this fan for the bedroom as the hot evenings were becoming unbearable The white Atlanta 30" ceiling fan was just the ticket. I wanted a close coupled fan with no drop rod, with three speeds and the discrete light it's the ideal fan

KEY FEATURES AND BENEFITS



Can be upgraded to remote control



Independent pull cords operate the 3 speeds of the fan and light on/off



Dual Mount – Can be fitted with or without drop rod











Commercial Fans

Great for warehouses and offices with high ceilings.

A 111870

White 36"/920mm Blades: White 12"/30cm Drop Rod included

B 111887

White 48"/1220mm Blades: White 12"/30cm & 24"/60cm drop rods included

C 111894

White 56"/1420mm Blades: White 12"/30cm & 24"/60cm drop rods included



KEY FEATURES AND BENEFITS



Wall Control options available



Efficient Air Movement



Minimum 10ft/3m floor to blade clearance required for metal bladed fans



Use in Summer for cooling and in Winter to re-circulate warm air. Wall control required for reverse function

CONTROL OPTIONS



333029 SIC-1 Controls 1 x fan, forward only Max 100w



333036 RVO-1 Controls 1 x fan, forward and reverse Max 100w



331674 RVO-5 Controls up to 5 x fans,

Max 400w

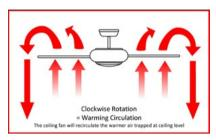
forward and reverse

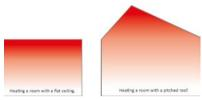
NOTES: A wall control will be required to operate commercial fans. We also do not recommend the use of commercial ceiling fans for domestic installations.

Ceiling fan reverse function

Look up at your ceiling fan. If it is spinning anti-clockwise then it is Summer (cooling) rotation. If it is spinning clockwise then it is Winter (warming) rotation.

A Ceiling Fan is not just for Summer.





Think about heating the rooms in your house. Central heating systems heat the room from the top down. The upper third of your room will be warm before the lowest third.

The problem is that we humans spend the majority of our time in the lower third of the room, either standing, sitting or lying down.

Rooms with vaulted or pitched ceilings can be even worst in terms of heating. The heat gathers higher up so it takes longer to get to you at ground level.

The solution to this situation is to disrupt that warm air with a ceiling fan.

All Fantasia Ceiling Fans (with the exception of the Blade fan and Islander Fan) have a reverse function. This is either activated with a manual switch on the motor itself, or, in some cases the reverse function is controlled with the remote-control handset.

A ceiling fan spinning slowly in reverse will help to push heat downward and make the central heating system more efficient.

Controls – 2 year warranty



A REMOTE CONTROL

This is a popular way of controlling our ceiling fans and lights. The remote control consists of a handset and receiver and can be installed in any of our fans.

B WHITE

334002 – Fan speed Control 334071 – Lighting Dimmer 334149 – LED Lighting Dimmer

C POLISHED BRASS

334019 – Fan speed Control 334088 – Lighting Dimmer

334156 – LED Lighting Dimmer


D SATIN STAINLESS STEEL

334026 – Fan speed Control 334095 – Lighting Dimmer

334163 – LED Lighting Dimmer

E BLACK NICKEL

334033 – Fan speed Control 334101 – Lighting Dimmer 334170 – LED Lighting Dimmer



TECHNICAL INFORMATION

Fan Speed Control

Fits into a 35mm deep single gang box. Controls 3 fan speeds only. Maximum power rating is 200 watts. Requires twin and earth cable between fan and control. Please note you will need 1 controller per fan.

Lighting Dimmer

Fits into a 35mm deep single gang box. This standard tungsten/halogen lighting dimmer controls the light on/off/dim. Maximum power rating 400watts. Requires twin and earth cable between light and control.

LED Lighting Dimmer

Fits into a 35mm deep single gang box. This LED lighting dimmer controls the light on/off/dim when only LED light bulbs are fitted. Maximum power rating 100watts. Requires twin and earth cable between light and control.

Note: Only Fantasia LED light bulbs should be used with Fantasia LED lighting dimmers.

Only Fantasia wall controls can be used to control fan motors. A standard light dimmer used on a Fantasia fan motor will cause it to buzz.

Note: These wall controls cannot be used with DC motors or Viper Plus.

All Fantasia Control units including the remote control carry a 2 year limited warranty. They do not switch the fan from forward to reverse. This must be done with the manual reverse switch on the fan itself.



Vintage Fans

A 119654

Vintage Fan Blue 12"/300mm

B 119630

Vintage Fan Black 12"/300mm



Technical information

- Motor: 50w 220-240v 50hz
- Speeds: 3
- Head: Optional Oscillation
- 12"/300mm diameter
- Dimensions(cm) 42(h)x34(w)x22(d)



USB Fans

A 119708

Black/White

B 119722

Green/White

C 119715Blue/White







Technical information

- Motor: 3w USB power point required
- Speeds: 2
- Head: Manual Tilt
- 6"/150mm head diameter
- Dimensions (cm) 22(h)x19(w) x18(d)



Whirlwind Desk Fan

A 119760Black 7"/180mm





Technical information

- Motor: 45w 220-240v 50hz
- Speeds: 3
- Head: Optional Oscillation, Manual Tilt
- 7"/180mm head diameter
- Dimensions(cm) 34(h)x29(w) x20(d)



Cubix Heater

A 120001 Silver







Technical information

- 1800/900w
- Thermostatic
- Dimensions(cm) 26(h)x14(w) x17(d)



Q. WHAT SIZE FAN DO I NEED?

A. When choosing a ceiling fan it is important to remember that it is more relaxing and efficient to run a larger fan on a lower speed than a small fan on a higher speed. Fantasia Fans range from 28"/71cm to 56"/144cm in diameter to suit any installation. In order to generate air movement, it is very important that you have sufficient clearance from the tip of the blades to the slope of the ceiling or any other obstruction such as a beam.

Room Size	Fan Size								
8ft x 10ft (2.43m x 3m)	28"/30" (71cm/76cm)								
12ft x 12ft (3.65m x 3.65m)	36"/42" (91cm/107cm)								
15ft x 12ft (4.57m x 3.65m)	42"/52" (107cm/132cm)								
20ft x 14ft (6.1m x 4.27m)	52"/54"/56" (132cm/137cm/144cm)								

For larger rooms we recommend 2 or more fans. Should the room have above average heat conditions e.g. conservatory or south facing bedroom, then increase the fan size to the next size up.

Rooms with ceilings higher than 8ft 2" (2.5m) will require a longer drop rod to lower the fan to a suitable level of operation.

See our measuring-up guide opposite.

Q. IS INSTALLATION DIFFICULT?

A. A ceiling fan can be wired into an existing lighting circuit (two core and earth) and is a simple DIY job. We recommend that installation is carried out in accordance with National Electrical Codes. The fixing point for the ceiling fan must be strong enough to support 4 times the fan's stationary weight. If you are in any doubt then consult a qualified electrician.

Q. HOW DO I OPERATE THE FAN SPEEDS?

A. Your Fantasia fan will be supplied with either a remote control, a stepped wall speed control or an integral pull switch with chain. The remote control consists of a handset and receiver unit. All our pull-cord operated fans can be upgraded to either wall control or remote control and this can be done at a later date if required. A wall mounted variable dimmer switch must not be used to adjust fan speeds.

Q. HOW DO I OPERATE THE FAN LIGHT?

A. If the fan has a light then this will be operated by either the remote control, a wall switch or a separate integral pull switch with chain. The fan and light can always be operated independently.

Q. WHAT FAN ACCESSORIES MIGHT I NEED?

A. We offer a wide range of accessories to cater for every type of installation. Flush mounted fans can be converted to drop rod mount using a Conversion Kit and longer drop rods ranging from 12"/30cm to 72"/183cm are available for conservatory installations or rooms with high ceilings. A Big Strip Fastener can be useful when attaching a fan to a narrow beam or conservatory crossbar. Light Kits are available to fit to ceiling fans that come without a light as standard. We can even supply a ceiling fan Blade Duster!

Q. ARE FANS NOISY AND DO THEY WOBBLE?

A. Some competitors' fans are noisy and wobble because they are made from inferior materials. Fantasia fan motors are larger, and are of silicon steel construction with double sealed bearings, ensuring long, quiet, reliable and maintenance-free operation. Fantasia fans move more air, run quietly and, even when fitted with a drop rod, are very stable.

Q. HOW MUCH DOES A FAN COST TO RUN?

A. Fantasia fans run off the standard lighting circuit (5 amp) and are very economical to run. The winter setting on our fans re-circulates the warm air trapped at ceiling level, eliminating cold spots and draughts and distributing room heat without creating a cooling breeze. Used correctly, a ceiling fan can save as much as 10% on energy bills during the winter months.

Q. WHAT IS COVERED UNDER THE WARRANTY

A. Fans in the Elite Range and the Fantasia Range have a 10 year motor warranty during which time we will repair or replace defective product. Fans in the EuroFans Range have 5 year motor warranty. All remote control systems carry a 2 year warranty. Costs such as electricians' fees, hiring of specialist equipment etc is specifically excluded. You must retain your proof of purchase.

Q. DOES THE FAN REQUIRE ANY MAINTENNANCE OR CLEANING?

A. All Fantasia fans have permanently sealed bearings, double lacquered surfaces and do not require maintenance. An occasional light dusting with a soft cloth is all that is required although it is suggested that all fixings/screws are tightened annually. Do not use any liquids or polishers on any part of your ceiling fan as this may cause damage.

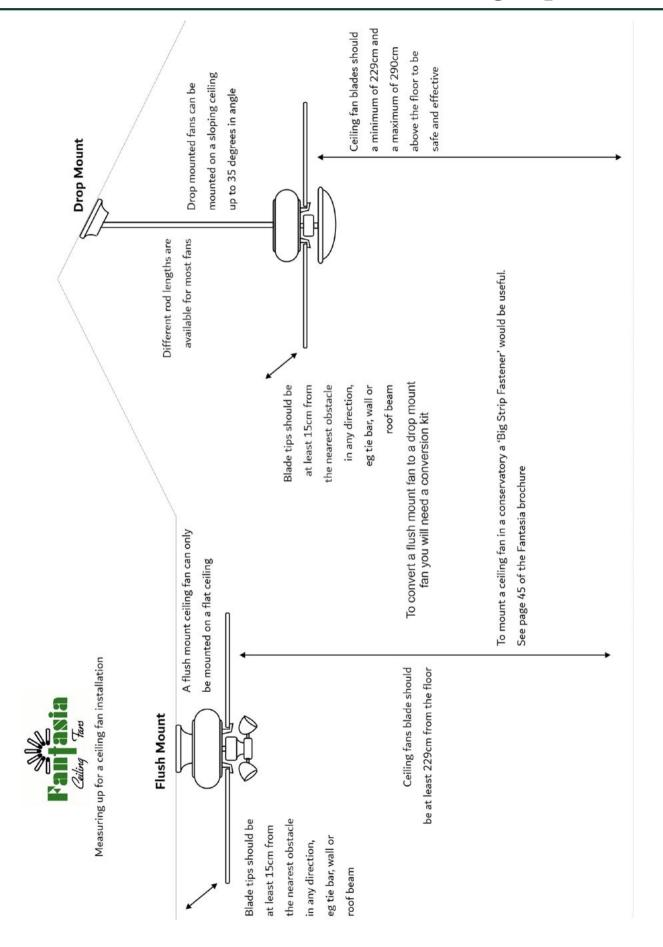
IMPORTANT – Ensure power has been isolated for at least 2 hrs before commencing work on a ceiling fan. Only attempt ceiling fan maintenance if you are confident with electrical products. If you are in any doubt then consult a qualified electrician.

We make every effort to keep product information up to date but please note that specifications and data are subject to change without notice. Fantasia Dist Ltd accepts no liability for any loss caused by inaccurate information.

Fantasia Ceiling Fans have enough electrical cable installed to allow for an 18"/46cm rod. If you are installing a longer rod on the fan then you may wish to purchase a cable extension pack. Ceiling Fan Blades, Light Shades & Light Bulbs are also available, please see our website for details.

For technical advice and customer service please call us on **01959564440**, email **technical@fantasiaceilingfans.com** or use the LiveChat facility on our website **www.fantasiaceilingfans.com**.

Measuring Up Guide



Mounting Options/Spare Parts

It's important to understand the different mounting options for different Ceiling Fans in our range. Your ceiling height or angle may dictate that you need a flush mount (no drop rod, ceiling fan fits flush to the ceiling) or a drop mount (ceiling fan hangs from a drop rod) installation. Some ceiling fans can only be flush mounted, some only drop mounted, others can be converted, either with the use of extra parts or with the use of parts in the box that come with the fan. This guide should help distinguish which fans can be mounted in which ways.

FLUSH MOUNT ONLY

This fan can only be mounted flush to the ceiling. Zeta Fan.

DUAL MOUNT

Can be flush or drop mounted using parts supplied in the box. Prima, Classic, Kompact, Neptune, Belaire, Atlanta, Darwin, Breeze, Moreno, Montana.

How do I do it? All of the parts to fit the fan drop or flush mount are in the box. Just bear in mind that you may require a drop rod longer than the one supplied, typically 150mm.

DROP MOUNT ONLY



Different length drop rods are available but there is no flush mount option for these ceiling fans.

Aero, Tau, Splash, Islander, Sigma, Phoenix, Orion, Spinnaker, Palm, Revolver, Sirocco, Tau 2.

DROP MOUNT STANDARD



This fan is drop mount as standard but can be flush mounted using extra parts.

Viper, Viper Plus.

How do I do it?

Order a 'Flush Mount Kit' in the same finish as the ceiling fan. This kit includes a different canopy and fixing bracket in order to enable flush mounting.



Flush Mount Kit

FLUSH MOUNT STANDARD



This fan is flush mount as standard but convertible to drop mount with extra parts. Mavfair, Gemini, Capri, Blade.

How do I do it? In order to convert one of the above fans to drop mount then you will need to order a conversion kit in the matching finish and also the require length of drop rod.



BIG STRIP FASTENER



This can be used to aid the fitting of any ceiling fan in a conservatory. It allows for extra fixings into a ridge plate. Order one with your ceiling fan if getting a good fixing point may be an issue.



SPARE PARTS

A Embossed pull chain medallion

440109 - Polished brass 440116 - Pewter

440123 - Chrome

F Reverse Switch

441038 - White 441045 - Black

Viper Reverse Switch

441069 - White 441076 - Black

B One metre extension

330226 - Polished Brass 330547 - Pewter

330233 - Chrome

G Speed Capacitor

440857 - This controls the 3 speeds of the ceiling fan.

C Cable Extension Pack

442066 - 30"/76cm Rods

442073 - 48"/122cm Rods

442080 - 72"/183cm Rods

H Start Capacitor

440826 - This starts the fan moving.


D Light Switch

440703 – Polished Brass

440734 - Pewter 440727 - Chrome

I Blade duster

449003




E Speed Switch

440611 – Polished Brass

440635 - Pewter

440628 - Chrome





			NEW	140		NEW		NEW	NEW							NE V	NE V	NE V						NEW				NEA	į		NEW							
Zeta	Viper Plus 54	Viper Plus 44	(2 x Boxes)	Titan Turbine 82	Titan Linear 84	Tau II 48	Tau 48	Sirocco	Revolver	Prima	Phoenix	Palm	Orion	Neptune 44	Neptune 54	Moreno 36	Montana 36	Montana 42	Mayfair Combi	Mayfair	Kompact	Islander	Gemini	Darwin	Commercial 56	Commercial 48	Commercial 36	Classic	Capri Combi	Capri	Breeze	Blade (2 x Boxes)	Belaire Combi	Belaire	Atlanta	Aero		ı
Remote	Remote	Remote	Remote	No.	0	Remote	Remote	Remote	Remote	Remote	Remote	Pull Cord	Remote	Remote	Remote	Pull Cord	Pull Cord	Pull Cord	Pull Cord	Pull Cord	Pull Cord	Wall Control	Pull Cord	Remote	Wall Control	Wall Control	Wall Control	Remote	Pull Cord	Pull Cord	Remote	Remote	Pull Cord	Pull Cord	Pull Cord	Remote	Control Method	ı
LED 2800K	LED 3000k	LED 3000k	Dim	1 FD 6000k	LED 6000k	LED 3000k	LED GX53	LED Dim	n/a	LED 3000k	1 x J Type Hal	n/a	n/a	LED 3000k	LED 3000k	1 x E 14	3×E14	3×E14	3×G9	n/a	LED 4000k	n/a	3×GU10	LED Dim	n/a	n/a	n/a	\$/s	3×SES	n/a	LED 2700k	n/a	3×SES	n/a	1 x SES (golf)	LED 4000k	Light Type	ı
18	20	20	18	ā	10	18	10	20	n/a	18	60	n/a	n/a	20	20	60	3×60	3×60	3×60	n/a	18	n/a	3 × 50	15	n/a	n/a	n/a	5/5	3×60	n/a	22	n/a	3 × 60	n/a	60	18	Light Wattage	ı
550	1010	1010	1500	1000	1500	900	800	1200	n/a	980	850	n/a	900	940	940	420	1590	1590	1070	n/a	1310	n/a	720	900	n/a	n/a	n/a	10/4	1590	n/a	1540	n/a	1590	n/a	310	1310	Lumens	ı
ΔRR ΔΥ	Array	Array	Array	Allay	>	Array	Yes	Array	n/a	n/a	Yes	n/a	n/a	Yes	Yes	Z Z	ZZ	Z o	Yes	n/a	n/a	n/a	Yes	n/a	n/a	n/a	n/a	n/a	Zo	n/a	n/a	n/a	No	n/a	N _o	Array	Bulb inc?	ı
3)	106	92	45	£	<u>></u> Л	35	35	35	31	73	64	66	43	75	75	50	50	50	50	50	56	66	45	65	68	65	45	64	45	45	26	60	60	60	60	41	Motor Rating (W)	ı
5387	6612	5262	13367	10007	13267	6750	6750	7100	970	5358	4329	5373	4100	5100	5300	2500	2300	2300	5216	5216	4280	7600	4725	5400	6800	6300	5000	6165	4/25	4725	4000	4083	3571	3571	2595	8000	CU Ft per Min (high)	ı
	199 1	271 2	113	ā		198 1	198 1	150 1	1250 10	184 1	257 1	209 1		268 1		220				210 1	292 2	290 2	200 1					100	-		185	148 1	200 1	200 1	263 2	195 1	High	
	140 80	203 116	79 54		70 54	100 50	100 50	115 75	1000 760	128 74	145 76	149 93	187 104	192 94		160 95	-			140 86	249 209	268 167	141 89				247 145	127 88	-		125 110	105 72	135 87	135 87	205 151	115 60	Med	M
) 11.4	6 11.4	7.2/6.2	7.2/0.2		7.5	7.5	10.9	5.3	10.1	8.3	3 11.0		10.4		5.6		П	П	6.1	9 5.8	7 11.8	7.2					70			5.6	6.1/3.2	7.2	5.6	1 5.8	9.5	Low	74 0
					_		Н		Н		Н						н	н	Н									н			Н	4					Gross	9
5 7	10.1	10.1	7.4/6.3	7.0.7	ン/F ン	6.5	6.5	8.4	4.0	9.2	7.0	10.0	8.7	9.2	9.3	4.6	6.3	6.4	6.2	5.5	5.2	10.5	6.3	6.7	6.9	6.4	0.5	<u>۸</u> .	5.5	4.8	7.0	.5/2.1	6.2	5.0	5.3	8.5	Net	ć
1320	1370	1120	2134	2000	2082	1270	1270	1370	300	1320/1070	1070	1320	1120	1120	1320	960	960	1070	1070	1070	700	1420	1070	1320	1440	1220	910	1320	910	910	1112	1070	1070	1070	760	1440	Overall Span	ı
240	320	320	n/a	11/0	5	310	310	218	350	320	280	360	260	170/315	170/315	310	310	310	165	165	175	450	190	257	470	470	470	2/10/350	160	160	290	205	180	180	160/260	320	Ceiling to Blade	ı
300	420	420	210	210	310	310	310	308	525	390	300	430	310	230/375	230/375	425	450	450	240	240	290	515	260	318	515	151	515	325/370	221	221	395	365	225	225	280/380	360	Overall Fan Drop	ran Dillensions
50	100	100	n/a	170	5	60	60	22	n/a	40	80	120	70	38	38	105	190	190	100	n/a	90	n/a	90	38	n/a	n/a	n/a	2/2	125	n/a	90	n/a	145	n/a	130	40	Light Drop	IISIOIIS
180	133	133	145	<u>-</u>	1/1	130	130	140	140	150	140	130	170	146	146	130	130	130	150	150	130	155	130	130	148	148	148	133	130	130	130	210	150	150	130	150	Canopy Width	
N/A	STD 27MM	STD 27MM	STD 27MM	0107/10/10	CTD 27MM	STD 27MM	STD 27MM	STD 27MM	NON STD	STD 27MM	STD 22MM	STD 22MM	STD 27MM	STD 27MM	STD 27MM	STD 22MM	STD 22MM	STD 22MM	STD 22MM	STD 22MM	STD 22MM	STD 22MM	STD 22MM	STD 27MM	NON STD	NON STD	NON STD	STD 27MM	STD 22MM	STD 22MM	STD 22MM	STD 27MM	STD 22MM	STD 22MM	STD 22MM	NON STD	Drop Rod Type	
690	300	300	605/1005	000/102/	405/1007	612	612	887	376	645	270	330	340	360	360	452	438	438	310	280	270	330	290	627	630	630	240	270	300	230	550	1150/550	265	240	400	395	.,,p°	
340	660	660	295/120	273/420	7CW 20C	245	245	435	438	275	550	560	610	630	630	257	260	260	440	400	465	636	490	265	270	270	540	л 000	510	370	254	230/254	640	410	240	765	-	DOX SIZE IIIII
230	260	260	315/125	טוט/ טוני	215/559	255	255	248	447	260	280	440	370	270	270	280	240	240	310	280	278	288	330	248	250	250	210	250	2/2	260	275	160/275	280	260	210	285	ı.	j
15	10	10	2	-	ပ ၁	10	10	10	10	10	10	10	10	ъ	ъ	у 0	י ט	ı G	10	10	10	10	10	10	2	2 1	<i>ی</i> ح	3 2	3 3	10	10	10	ъ	5	5	10	Warranty	



